



Household Summary

CMPDD District

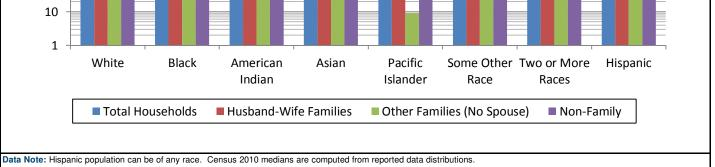
-6,	SONIS 30				VIPDDL						
Households			Number	Percent Total Households 26.5% 2000 208.4							
Households w		n		60,568	26.5%	208,490					
Households w				168,287	73.5%	2010 Annual Rate (%)	228,855				
Fami	ily Househo			157,773	68.9%	0.94%					
		vife Families		100,015	43.7%	Average Size	2.60				
		Own Children		41,046	17.9%						
		ily (No Spous	e Present)	57,758	25.2%	Household	s by Size				
	With (Own Children		30,669	,669 13.4%						
Nonf	amily Hous	eholds		10,514	4.6%	100000					
All Household				84,439	36.9%						
Multigeneratio				13,522	5.9%	10000					
Unmarried Pa		eholds		13,061	5.7%						
	-female			11,677	5.1%	1000					
Sam	e-sex			1,384	0.6%	1000					
Population b	v Polation	ship and Hou	sehold Type								
Total	y neiation:		Schold Type	615,895	100.0%	100					
				· ·							
In Households				594,445	96.5%						
In Fa	amily House			509,812	82.8%	10					
	Household	er		157,773	25.6%						
	Spouse			100,015	16.2%						
	Child			212,406	34.5%	1					
	Other relat			25,633	4.2%	1 200 2000 2000 KP	Lopie Steadle Steadle Jx People				
	Nonrelative	-		13,985	2.3%	201 200 200 200 200 200	202 Seor Seor Seor				
	onfamily Ho	useholds		84,633	13.7%	ふ` 2` 3` &`	5' 6' 1×'				
In Group Qua				21,450	3.5%	F oreit <i>i</i>	Nen Femilie				
	tutionalized	•		13,608	2.2%	E Family	Non Family				
Noni	nstitutionali	zed		7,842	1.3%						
Households	by Size			1							
		mily	Non Fa			Population by Relation	•				
	Number	Percent	Number	Percent		Household Typ	е				
Total	157,773	100.0%	71,082	100.0%							
1 Person			60,568	85.2%	1.3%	6					
2 People	62,728	39.8%	8,635	12.1%	2.2%						
3 People	38,945	24.7%	1,158	1.6%	2.2%						
4 People	31,070	19.7%	467	0.7%							
5 People	14,988	9.5%	157	0.2%			16.2%				
6 People	5,792	3.7%	61	0.1%	13.79	%	34.5%				
7+ People	4,250	2.7%	36	0.1%		82.8%	25.6%				
7 + 1 00p.0	.,	,0		0,0			25.070				
Average Size	3	.14	1.19	9							
5							2.3% 4.2%				
		Households	s by Type								
					In Fam	ily Households	amily Households				
							Householder				
		buseholds	68.9% Fam	ilv	In Non	family Households					
Ho		with 2+	House			,	Spouse				
	with 1	people	1		Institu	tionalized Population	Child				
· ·		73.5%	Non-Family			.					
P	Person						()ther relative				
P	Person		Households		Nonin:	stitutionalized	Other relative				
P	Person		Households		Nonins Popula		 Other relative Nonrelative 				

Data Note: Households with children include any households with people under age 18, related or not. Multigenerational households are families with 3 or more parent-child relationships. Unmarried partner households are usually classified as nonfamily households unless there is another member of the household related to the householder. Multigenerational and unmarried partner households are reported only to the tract level. Esri estimated block group data, which is used to estimate polygons or non-standard geography. Average family size excludes nonrelatives. Source: U.S. Census Bureau, Census 2010 Summary File 1.

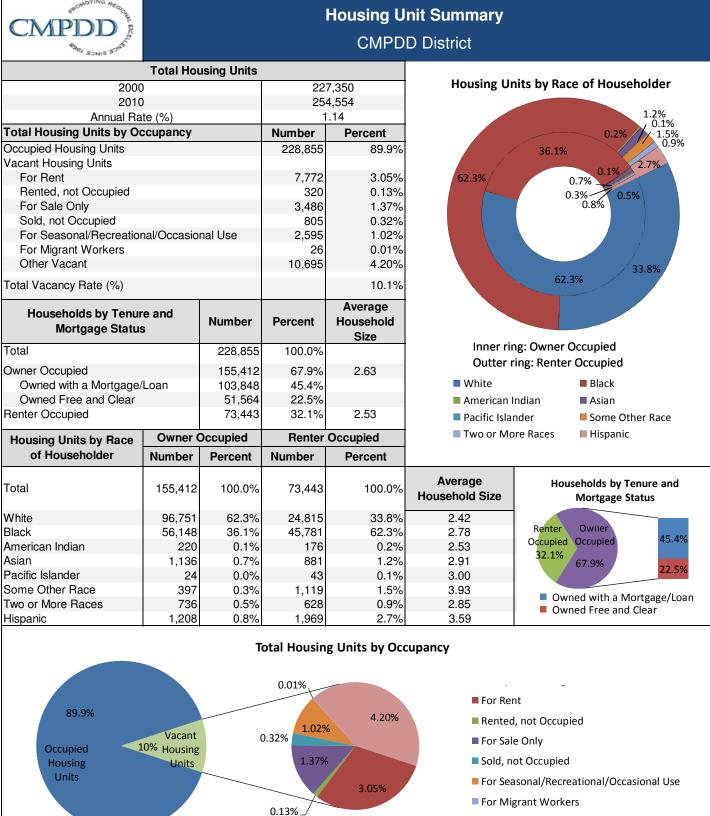


Householder Summary CMPDD District

Households by Age of Householder Households by Age of Householder Family **Non-Family** 15.0% Number Percent Number Inner ring: Family Percent 6.6% 71,082 Total 157,773 100.0% 100.0% **Outer ring: Non-Family** 33.3% 15 - 44 66.952 42.4% 23.648 33.3% 42.4% 15 - 44 45 - 54 1% 45 - 54 35.826 22.7% 13.615 19.2% 55 - 64 65 - 74 55 - 64 28,569 18.1% 13,990 19.7% 75+ 19.2% 19.7% 65 - 74 16,069 10.2% 9,184 12.9% 75+ 10,357 6.6% 10,645 15.0% Summary by Race of **Husband-Wife Other Families (No Total Households** Non-Family Householder **Families** Spouse) Number Percent Number Percent Number Percent Householder is: Number Percent Total 228,855 100.0% 100,015 100.0% 57,758 100.0% 71,082 100.0% 67,820 67.8% 15,507 26.8% 38,239 White 121,566 53.1% 53.8% Black 101,929 44.5% 29,629 29.6% 41,070 71.1% 31,230 43.9% American Indian 396 0.2% 151 0.2% 93 0.2% 152 0.2% Asian 2,017 0.9% 1,217 1.2% 559 0.8% 241 0.4% Pacific Islander 67 0.0% 25 0.0% 9 0.0% 33 0.0% Some Other Race 429 1,516 0.7% 639 0.6% 448 0.8% 0.6% 440 Two or More Races 1,364 0.6% 534 0.5% 390 0.7% 0.6% Hispanic 3,177 1.4% 1,446 861 1.5% 870 1.2% 1.4% **Race of Householder** 1,000,000 100,000 10,000 1,000 100



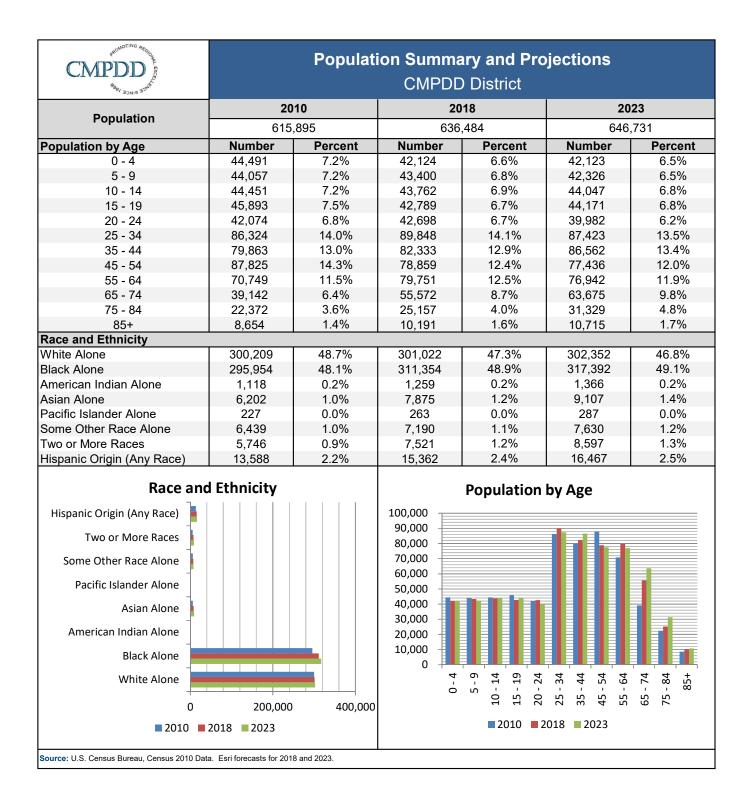
Source: U.S. Census Bureau, Census 2010 Summary File 1. Esri converted Census 2000 data into 2010 geography.



Other Vacant

Data Note: Hispanic population can be of any race. Census 2010 medians are computed from reported data distributions. Source: U.S. Census Bureau, Census 2010 Summary File 1. Esri converted Census 2000 data into 2010 geography.

THICK SUNCE 1009	CMPDD District										
Summary	2010	2018	2023		Trends 2018	- 2023 Rate					
				Area	State	National					
Population	615,895	636,484	646,731	0.32%	0.27%	0.83%					
louseholds	228,855	236,354	240,239	0.33%	0.28%	0.79%					
amilies	157,773	160,414	162,134	0.21%	0.15%	0.71%					
Average Household	3	3	3	-	-	-					
Owner Occupied Housing	155,412	158,070	162,769	0.59%	0.45%	1.16%					
Renter Occupied Housing	73,443	78,284	77,470	-	-	-					
1edian Age	35	37	38	-	-	-					
Aedian Household Income	-	\$49,679	\$55,476	2.23%	2.79%	2.50%					
Housing Units by Occupan	cv			Trends	s: 2018 - 2023						
Туре	-,	3.00%									
Owner		2 00%									
Occupied		2.00%									
Housing 32%		1.00%									
Renter											
Occupied	68%	0.00%				O					
Housing		P	opulation I	Household		Owner Median Occupied Household					
						Housing Income					
		A	rea 📕 Sta	te 📕 Nat	tional						
		201	0	2023							
Households by Income	Nur	nber	8 Perc	ent	Number						
<\$15,000		521	16.0)%	32,059	14.0%					
\$15,000 - \$24,999		426	11.1	1%	21,956	9.6%					
\$25,000 - \$34,999		310	10.2		20,838	9.1%					
35,000 - \$49,999		450	14.6		32,634	14.3%					
50,000 - \$74,999		813	17.8		42,878	18.7%					
\$75,000 - \$99,999		102	12.3		31,812	13.9%					
\$100,000 - \$149,999		409 099	12.4 4.4		35,245 11,413	15.4%					
\$150,000 - \$199,999 \$200,000+		219	4.4		11,413	5.0%					
Aedian Household Income	10,	\$49,6		70		\$55,476					
Average Household Income		\$69,764 \$78,345									
Per Capita Income		\$09,7 \$26,6			\$29,796						
Households by In Inner ring: 2023 pro				12.39	12.4%	4.4%					
Outer ring: 2018	-			\angle	15.4%	4.5%					
	\$15,000 - \$2	4,999	/	13.9%	5.0%						
■ \$25,000 - \$34,999	\$49,999 17.8%			5.070	14.0%16.0%						
■ \$50,000 - \$74,999 ■	\$75,000 - \$9	9 - \$99,999				EV D					
■\$100,000 - \$149,999	\$199,999 14.3% 9.1% 11 10										
□\$200,000+				14.6%		11.1%					



CMPDD								ary by NAICS Codes DD District							
Var, and Star Businesses						0.1					22	2 4 2 0			
Total Employees								23,430 326,660							
Total Residential Population								636,484							
Employee/Residential Population Ratio	(per 100 residents))										51			
NAICS Codes										esses				ploy	
								Numb			cent	_	umber		0.31%
Agriculture, Forestry, Fishing & Hunting Mining								106 58			5% 5%		,000 536		0.31%
Jtilities								76			2%		,525		0.47%
Construction								1,28	3	5.4	8%	1	1,796		3.61%
lanufacturing								639			3%		3,179		7.10%
Vholesale Trade Retail Trade								823 3,58			1% 29%		3,024 9,492		3.99% 12.09%
Motor Vehicle & Parts D	ealers							475			3%		5,210		1.90%
Furniture & Home Furn								151	L	0.6	4%		2,080		0.64%
Electronics & Appliance								130			5%		,135		0.35%
Bldg Material & Garden		lies De	alers	5				271 539			6% 0%		3,739		1.14%
Food & Beverage Store Health & Personal Care								337			0% 4%		5,565 2,915		0.89%
Gasoline Stations	0.0100							271			6%		,619		0.50%
Clothing & Clothing Acc								426		1.8	2%	2	2,902		0.89%
Sport Goods, Hobby, B		5						184			9%		,499		0.46%
General Merchandise St Miscellaneous Store Pa								266 497			4% 2%		3,377 0 0 1 0		2.56% 0.89%
Miscellaneous Store Re Nonstore Retailers	aners							497 35			2% 5%		2,919 532		0.89%
ransportation & Warehousing								443			9%		7,415		2.27%
nformation								515			0%		,820		2.39%
Finance & Insurance								1,66			0%		6,243		4.97%
Central Bank/Credit Int								679	9	2.9	0%	5	5,194		1.59%
Securities, Commodity Other Related Activities								227	7	0.9	7%	4	,312		1.32%
Insurance Carriers & Re Financial Vehicles	aleu Activities, Fu	nus, n	usis	αυ	uie			757	7	3.2	3%	6	5,737		2.06%
Real Estate, Rental & Leasing								1,340 5.		5.7	2%	6	5,072		1.86%
Professional, Scientific & Tech Services								2,15		9.19%			0,148		6.17%
Legal Services								658 11			1% 5%		5,287		1.92% 0.18%
Management of Companies & Enterpris Administrative & Support & Waste Man		ation S	Servio	ces				695			7%		601 0,098		3.09%
Educational Services								632	,	27	0%	2	6,959		8.25%
Health Care & Social Assistance								2,10			8%		4,611		16.72%
Arts, Entertainment & Recreation								422			0%		5,048		1.5%
Accommodation & Food Services								1,61			1%		4,978		7.6%
Accommodation Food Services & Drinkir	a Places							247			5% 6%		1,074 0,904		1.2% 6.4%
Other Services (except Public Administ								3,34			29%		7,212		5.3%
Automotive Repair & M								507			6%		2,635		0.8%
Public Administration								1,24			3%		8,617		11.8%
Unclassified Establishments								677		2.	9%		286		0.1%
Total	Percent of Emplo		nd B	ucin		oc by		23,4				32	26,660		
Unclassified Establishments					530	= 5 D y								1 1	
Other Services (except Public Administration)															
Arts, Entertainment & Recreation															-
Educational Services															
Management of Companies & Enterprises															
Real Estate, Rental & Leasing					_										
Retail Trade															
Manufacturing															
Utilities															
Agriculture, Forestry, Fishing & Hunting															
Employees Businesse	2.00%	4.00%		6.00%		0.00%		10.00%		12.00%		14.00%		16.00%	
,														~	

Total Employees Total	CMPDD		Summary by MPDD Distric		S						
Trial Employees Trial Residential Population Employee/Residential Population BC Codes BC Cod		C			100						
Total Residential Population 05.7.491 SIC Codes 1.0.0000000000000000000000000000000000				,							
Employee: Environment Biologic Codes Biologic Codes Biologic Codes Biologic Codes Apriculture & Mining Construction Apriculture & Mining Construction Transportation Construction Transportation Construction Transportation Construction Transportation Construction Secure State Construction Secure State Construction Secure State Food Stores Secure State Secure State State Secure State State State Secure State State Secure State State Secure State State State Secure State State Secure State State Secure Stat											
BIG Codes Employee Apriculture & Mining Number Percent Number Percent Apriculture & Mining Construction 1,201 3,494 Transportation 1,201 3,133 1,295 3,494 Communication 1,201 3,133 1,295 3,493 Transportation 662 2,40% 8,133 1,295 Communication 244 1,04% 3,393 1,195 Violasele Trade 8,33 3,60% 60,333 1,184 Violasele Trade 8,33 3,60% 60,333 1,82% Retail Trade Summary 5,051 21,55% 60,031 1,82% General Merchandes Stores 565 2,41% 6,068 1,82% Functional Retainstration 565 2,41% 6,068 1,82% Auto Dealers, Gas Stations, Auto Altermarket 746 3,166% 2,200 0,85% Functional R Home Functions 565 2,41% 6,063 2,000 0,85% Finance, Instrume, Real Estate Summary 2,317 1,06% 2,105 6,45% Finance, Instrume, Real Estate Summary 2,31 1,06% 4,017 1,25% Securites Brokers 2,02 0,05% 4,23 1,05% 4,017	•	r 100 residents)									
Sub closes Number Percent Number Percent Apricultures Mining 0.201 15.35% 11.252 3.084 0.94% Construction 1.201 5.13% 11.252 3.727 7.24% Mundacturing 606 2.59% 3.084 3.983 3.983 3.983 3.983 3.983 3.983 1.95% Communication 1.31 0.46% 3.983 3.983 1.95% 1.133 0.46% 3.983 1.95% Communication 1.31 0.46% 6.033 1.85% 3.060 1.31.34 4.02% Mining 2.767 1.18% 3.263 1.42% 1.44% 6.04% 3.06% 1.13% 4.02% Real Extent 5.051 2.15% 6.033 1.62% 2.40% 4.02% Auto Dealers, Gas Stations, Auto Aftermarket 2.76 1.18% 3.269 0.82% Funnice & Home Funishings 2.77 1.18% 3.21% 0.76% 2.20% Real Extent, Holding, Other Investment Offices 9.63 1.75% 4.025 2.05% Securities Brokers 1.30 1.18% 1.50% 1.51% 1.51% Real Extent, Holding, Other Investment Offices <td></td> <td></td> <td>Busin</td> <td></td> <td></td> <td>oyees</td>			Busin			oyees					
Construction Manufacturing Transportation Communication Transportation Communication Transportation Communication Transportation Communication Transportation Communication Transportation Communication Transportation Communication Transportation Communication Transportation Communication Transportation Communication Transportation Communication Transportation Communication Transportation Communication Communication Transportation Communication Com			Number	Percent							
Manufacturing Transportation Communication Utility Wholesable dis Browney Edited Wholesable dis Browney Edited Transportation Edited Edite			429		3,084						
Transportation Communication Utility Wholesale Trade Real Trade Status Real Trade Status Status Status Status Real Trade Status Statu											
Communication Utility Wholesale Trade Summary Real Trade Summary Figal Cases Figal											
Utility Wholesale Trade Retail Trade Summary 113 0.4898 24.23 0.7498 Retail Trade Summary 5,051 21.55% 60,037 13.34 Home Inprovement 22.65% 60,037 1.48% General Merchandise Stores 266 1.14% 6,067 Auto Defler, classory Stores 266 1.44% 6,077 2.95% Pumbure & Home Fundshings 277 1.18% 2,037 2.95% Minore Bank, Savings & Lennishings 277 1.14% 3.200 0.95% Fundure & Home Funding Institutions 5.76% 2.07% 5.10 1.45% Banks, Savings & Lennig Institutions 649 2.77% 5.11 1.45% Securities Brokens 733 1.14% 2.300 0.95% Finance, Insurance, Real Estate Summary 2,587 11.04% 2.1,105 6.40% Services Summary 2,587 11.04% 2.1,015 6.42% Services Summary 2,637 1.14% 1.07% 2.21% Services Summary 2,637 1.04% 2.1,015 6.42% Motion Pittures & Anusements 733 3.11% 4.1177 12% General Merchandies Groes 5.03 2.04% 3.24% 1.30%											
Wholesele Trade Real Trade Summary Home Improvement General Mechanides Stores Frond Daves Apparel & Accessory Stores Furniture & Home Furnishings Furniture & Home Furnishings France, Insurance, Real Estate Summary Banks, Savings & Lending Institutions Securities Forkers Furniture & Home Furnishings France, Insurance, Real Estate Summary Hotels & Lodging Apparel & Accessory Stores Furniture & Home Furnishings Furniture & Home Furnishings France, Insurance, Real Estate Summary Hotels & Lodging Apparel & Accessory Stores Furniture & Home Furnishings Furniture & Ho											
Retail Trade Summary Home Improvement General Mechandise Stores Food Stores Auto Dealers, Gas Stations, Auto Aftermarket Auto Dealers, Gas Stations, Auto General Mechandies Stores Auto Dealers, Gas Stations, Auto Cher Services Motion Pictures & Amusements Home Improvement Motion Pictures & Maineset Services Summary Motion Pictures & Auto Bears Auto Dealers, Gas Stations, Auto Cher Services Motion Pictures & Autores Auto Dealers, Gas Stations, Auto Legal Services Motion Pictures & Autores Motion Pictures Motion Motion Pictu			-			-					
Home Improvement General Merchandies Stores Food Stores Auto Delers, Gas Stations, Auto Aftermarket Apparel & Accessory Stores Furniture & Home Furnishings Ethics to the Provides Banks, Savings & Lending Institutions Banks, Savings & Lending Institutions General Merchandies Stores Ethics to the Provides Head State, Holding, Other Investment Offices Services Summary Hotels & Lodging Automotive Services General Merchandies Stores Head S											
General Merchandise Stores Auto Dealers, Gas Stations, Auto Aftermarket Auto Dealers, Gas Stations, Auto Aftermarket Auto Dealers, Gas Stations, Auto Aftermarket Auto Dealers, Gas Stations, Auto Finance, Insurance, Real Estate Banks, Stering & Aprents Berker, Stering & Appendix Banks, Stering & Banks, Stering & Appendix Banks, Stering & Banks, Steri											
Food Stores Auto Deelers, Gas Stations, Auto Aftermarket Apparel & Accessory Stores Furniture & Home Furnishings Eating & Drinking Places Humiture & Home Furnishings Eating & Drinking Places Humiture & Home Furnishings Securities Brokers Summary Health Services General Merchandles Stores Home Improvement Cher Services Home Improvement Cher Services Home Improvement Cher Services Home Improvement Cher Services Home Improvement Cher Services Home Improvement Cher Services Home Improvement Auto Dealers, Gas Stations, Auto- Funding, Differ Trade Summary Home Furnishing Cher Imployees Businesses Home Improvement Auto Dealers, Gas Stations, Auto- Funding, Differ Trade Summary Home Furnishing Apparel & Accessory Stores Home Improvement Auto Dealers, Gas Stations, Auto- Funding, Differ Trade Summary Home Furnishing Apparel & Accessory Stores Home Improvement Home Improvement Auto Dealers, Gas Stations, Auto- Funding, Differ Trade Summary Home Services Education Institutions & Libraries Other Services Home Improvement Auto Dealers, Gas Stations, Auto- Funding, Differ Trade Summary Home Services Home Improvement Home Imp		ores									
Auto Dealers, Gas Stations, Auto Affermarket Auto Dealers, Gas Stations, Auto Affermarket Bainks, Savings & Lending Institutions Finance, Insurance, Real Estate Summary Bainks, Savings & Lending Institutions Finance, Carriers & Agents Real Estate, Holding, Other Investment Offices Services Summary Hotels & Lodging Auto Dealers, Gas Stations, Auto- Food Store General Merchandies Store Beducation Institutions & Libraries Auto Dealers, Gas Stations, Auto- Food Store General Merchandies Store Home Improvement Other Services Other Services Other Services Other Services Other Services Motion Pictures & Amusements Auto Dealers, Gas Stations, Auto- Food Store General Merchandies Store Home Improvement Other Services Other Services Other Services Motion Pictures & Amusements Auto Dealers, Gas Stations, Auto- Food Store Home Improvement Other Services Motion Pictures & Amusements Auto Dealers, Gas Stations, Auto- Food Store Home Improvement Auto Dealers, Gas Stations, Auto- Food Store Home Improvement Auto- Motion Pictures & Amusements House Formises House Formises House Stations, Auto- Food Store House Formises House Stations, Auto- Food Store House Formises House Stations, Auto- Food Store House Formises House Stations, Auto- Food Store House Formises House Store House Stations, Auto- Food Store House Store House Stations, Auto- Food Store House Store Ho	Food Stores					1.86%					
Puriniture & Home Furnishings Bath & Drinking Places Miscellaneous Retail Finance, Insurance, Real Estate Summary Banks, Savings & Lending Institutions Securities Brokers Metail Table Summary Real Estate, Holding, Other Investment Offices Services Summary Health Services Covernment Other Services General Merchanise Stores Hume Improvement Code Apparel & Accessory Stores Hume Improvement Code Covernment Covernment Covernment Covernment Covernment Covernment Covernment Covernment Covernment Covernment Covernment Covernment Covernment Cove	Auto Dealers, Gas Statio	ns, Auto Aftermarket	746			2.40%					
Eating & Drinking Places Miscellaneous Retail Finance, Insurance, Real Estate Summary Securities Brokers Real Estate, Holding, Other Investment Offices Real Estate, Holding, Other Investment Offices Services Summary Hotels & Lodging Automotive Services General Mirchandies Studies, Auto- Brance, Raal Trade Summary Miscellaneous Retail Funnie Improvement Home Improvement Funnier, Gas Stations, Auto- General Mirchandies State Home Improvement Home Improvement H			380	1.62%	2,690	0.82%					
Miscellaneous Retail Finance, Insurance, Real Estates Summary Banks, Savings & Lending Institutions Securities Brokers Services Summary Health Services Businesses Businesses Businesses Businesses Banks, Savings & Lending Institutions Securities Brokers Banks, Savings & Lending Institutions Securities Brokers Banks, Savings & Libraries Businesses Banks, Savings & Libraries Businesses Banks, Savings & Libraries Businesses Banks, Savings & Libraries Banks, Savings & Libraries Businesses Banks, Savings & Libraries Banks, Savings & Libra											
Finance, Insurance, Real Estate Summary Banks, Savings & Lending Institutions Securities Brokers Real Estate, Holding, Other Investment Offices Services Summary Hotels & Lodging Automotive Services Motion Pictures & Anusements Education Institutions & Libraries General Merchandus Pares Home Improvement Eating & Drinking Places Food Stores General Merchandus Services Motion Pictures & Anusements Stations, Auto Cher Services Home Improvement Automotive Services Services Summary Miscellaneous Retail General Merchandus Services Home Improvement Automotive Services Motion Pictures & Anusements Stations, Auto Cher Services Stations, Auto General Merchandus Stations, Auto General Merchandus Services Home Improvement Automotive Services Home Improvement Automotive Services Home Improvement Automotive Services Home Improvement Automotive Services Home Improvement Automotive Services Home Services Home Services Home Improvement Automotive Services Home Improvement Auto											
Banks, Savings & Lending Institutions Securities Brokers Real Estate, Holding, Other Investment Offices Summary Hotels & Lodging Automotive Services Motion Pictures & Amusements Health Services Education Institutions & Libraries Government Miscellancous Retai Furniture & Home Furnishing Apparel & Accessory Store General Merchandies Store Businesses											
Securities Brokers Insurance Carriers & Agents Real Estate, Holding, Other Investment Offices Services Summary Hotels & Lodging Automotive Services Education Institutions & Libraries Other Services Covernment Home Improvement Home Impro											
Insurance Carriers & Agents Real Estate, Holding, Other Investment Offices Summary Hotels & Lodging Automotive Services Motion Pictures & Amusements Health Services Education Institutions & Libraries Other Services Education Institutions & Subraries Education Institutions & Subraries Home improvement Uncer Services Education Institutions & Subraries Home improvement Education Institutions & Subraries Home improvement Education Institutions & Subraries Health Services House Manueles Education Institutions & Subraries Health Services Health Servic		y monutions									
Real Estate, Holding, Other Investment Offices Services Summary Hotels & Lodging Hotels & Lodging Automotive Services Education Institutions & Libraries Covernment Auto Desters, Gas Stations, Auto- Forniture & Home Furnishing Auto Dealers, Gas Stations, Auto- Ford Stores General Merchandise Stores Equcation Institutions & Ubraries Covernment Auto Dealers, Gas Stations, Auto- Ford Stores General Merchandise Stores Equcation Institutions & Ubraries Covernment Auto Dealers, Gas Stations, Auto- Ford Stores General Merchandise Stores Equcation Institutions & Ubraries Covernment Auto Dealers, Gas Stations, Auto- Covernment Home Improvement Covernment Auto Dealers, Gas Stations, Auto- Covernment Covernment Auto Dealers, Gas Stations, Auto- Covernment		ants									
Services Summary Hotels & Lodging Automotive Services Motion Pictures & Anusements Health Services Education Institutions & Libraries Government Other Services Furniture & Home Furnishing Apparel & Accessory Stors General Merchandies Stors General Merchandies Stors General Merchandies Stors Home Improvement Other Services Businesses Services Summary Motion Pictures & Anusements Home Institutions & Libraries General Merchandies Stors Health Services Legal Services Motion Pictures & Anusements Hotels & Lodging Automotive Services Motion Pictures & Anusements Health Services Health Services Motion Pictures & Anusements Health Services Motion Pictures & Anusements Health Services Motion Pictures & Anusements Health Services Motion Pictures & Anusements Health Services Health Services Heal											
Hotels & Lodging Automotive Services Motion Pictures & Annusements Health Services Health Services Sovernment Other Services Sovernment Sovernment Other Services Sovernment Sovernment Other Services Sovernment Sovernment Other Services Sovernment Sover											
Automotive Services Motion Pictures & Anusements Health Services Education Institutions & Libraries Other Services Government Other Services Government Other Services General Merchandies Stores General Merchandies Stores Motion Pictures & Anusements Legal Services Motion Pictures & Anusements Motion Pictures & Motion Pictures & Anusements Motion Pictures & Anusements Motion Pictures & Motion Pic											
Motion Pictures & Amusements 504 5,15% 5,107 1,66% Health Services 1,509 6,44% 43,548 1,33% Education Institutions & Libraries 628 2,68% 6,148 1,88% Other Services 5,633 2,404% 49,374 15,11% Other Services 7,280 38,58% 303 0.09% Other 2,89% 303 0.09% Tota 23,430 328,660 11,81% Other Funnace, Insurance, Real Estate Summary 303 0.09% Tota 23,430 328,660 1 328 Auto Dealers, Gas Stations, Auto- 678 2,89% 303 0.09% Auto Dealers, Gas Stations, Auto- 60 6,44% 49,374 511% Auto Dealers, Gas Stations, Auto- 6,40%						1.26%					
Legal Services Education Institutions & Libraries Other Services Government Other Covernment Other Covernment Other Covernment Other Covernment Covern	Motion Pictures & Amuse	ments	504	2.15%		1.56%					
Education Institutions & Libraries Other Services Government Other Services Total Retail Tade Summary Miscellaneous Retail Eating & Drinking Places Furniture & Home Furnishings Apparel & Accessory Stores Auto Dealers, Gas Stations, Auto Food Stores General Merchandise Stores Home Improvement Other Services Businesses Services Summary Education Institutions & Libraries Motion Stututions & Libraries Motion Motion Stututions & Libraries Motion Stututions & Libraries Motion Motion Motion Stututions & Libraries Motion Motion Stututions & Libraries Motion Motion Moti	Health Services		1,509	6.44%	43,548	13.33%					
Other Services 5,633 24,04% 49,374 15,11% Other 5,633 2,28% 30,3 0.09% Total 2,28% 30,3 0.09% Retail Trade Summary Miscellaneous Retail 678 2,89% 30,3 0.09% Apparel & Accessory Stores Furniture & Home Furnishings Furniture & Accessory Stores Food Stores Funder of the services General Merchandise Stores Securities Brokers Banks, Savings & Lending Institutions General Merchandise Stores			628		6,148						
Government Other Total Total		Libraries									
Other 678 2.89% 303 0.09% Total 23,430 326,660 4 Retail Trade Summary Miscellaneous Retail 4,23,430 326,660 5 Furniture & Home Furnishings 4,23,430 326,660 5 Apparel & Accessory Stores 4,23,430 6,000 6 General Merchandise Stores Food Stores 6 6,000 6,000 6,000 More Improvement 6,000 4,000 6,000 6,000 6 6 More Improvement 6,000 4,000 6,000 6 6 6 6 Motion Institutions & Libraries 6											
Total 23,430 326,660 Retail Trade Summary Miscellaneous Retail Eating & Drinking Places Furniture & Home Furnishings Apparel & Accessory Stores General Merchandise Stores Home Improvement Quick Quick Quick Quick Quick Quick Quick Home Improvement Quick Quick Q											
Retail Trade Summary Miscelianeous Retail Eating & Drinking Places Furniture & Home Furnishings Apparel & Accessory Stores Auto Dealers, Gas Stations, Auto. Food Stores General Merchandise Stores Home Improvement General Merchandise Stores Home Improvement Employees Businesses				2.89%		0.09%					
Miscellaneous Retail Eating & Drinking Place Surmary Apparel & Accessory Stores General Merchandise Stores General Merchandise Stores Home Improvement Offices Home Improvement General Merchandise Stores Banks, Savings & Employees Businesses Banks, Savings & Banks, Savi	-		23,430		320,000						
Eating & Drinking Place General Merchandise Stores General Merchandise Stores Home Improvement General Merchandise Stores Home Improvement Home Improvement Home Improvement Home Improvement General Merchandise Stores Home Improvement Home Improvement Home Improvement General Merchandise Stores Home Improvement Home Improvement Ho	1	2 Summary	Fir								
Furniture & Home Furnishing Apparel & Accessory Stores Auto Dealers, Gas Stations, Auto Food Stores General Merchandise Stores Home Improvement Other Services Health Servi	-										
Auto Dealers, Gas Stations, Auto. Food Stores General Merchandise Store Home Improvement Quad, Vad, Vad, Vad, Vad, Vad, Vad, Vad, V	-			Offices							
General Merchandise Stores Home Improvement Odg, tog, tog, tog, tog, tog, tog, tog, to	-										
Home Improvement Guo, Too, Too, Too, Too, Too, Too, Too, T	-		Securities	Brokers							
Employees Businesses	-										
Employees Businesses	°.00	° <u>,</u> 0° <u>*</u> 0° ₆ 0° ₆ 0°		.00°	2000 2.000 3.000	×.00° 2.00°					
Other Services Education Institutions & Libraries Legal Services Health Services Automotive Services Hotels & Lodging	Employees			Employees	Businesses						
Other Services Education Institutions & Libraries Legal Services Health Services Automotive Services Hotels & Lodging		Services Summary	·								
Education Institutions & Libraries Legal Services Health Services Motion Pictures & Amusements Automotive Services Hotels & Lodging											
Motion Pictures & Amusements Automotive Services Hotels & Lodging $O_{O_{Q_{2}}}$ $S_{O_{Q_{2}}}$ $O_{O_{Q_{2}}}$ $O_{O_{Q_{2}}}$ $S_{O_{Q_{2}}}$ $O_{O_{Q_{2$	Education Institutions & Libraries										
$Q_{0_{Q_{Q_{Q_{Q_{Q_{Q_{Q_{Q_{Q_{Q_{Q_{Q_{Q_$	Motion Pictures & Amusements Automotive Services										
Employees Businesses	0.00°	soos toos	₹3.00 ₀₀	₹0.00°	75.00°						
		0		ŭ	v	0					